TANNOY.







Product Description

The Tannoy iw4 DC is a full bandwidth in wall speaker system, using a 100mm (4.00") Tannoy Dual Concentric[™] point source, constant directivity drive unit, designed for installation into standard stud partition wall systems. It may also be used in cavity wall installations constructed with standard thickness drywall as well as a wide range of other wall construction types with a surface thickness of up to 25mm (1.00").

The Tannoy Dual Concentric[™] drive unit comprises a multi fibre paper pulp mid bass cone and a 19mm (0.75") ferrofluid cooled, titanium dome HF unit with neodymium magnet system. The mid-bass and tweeter sections of this constant directivity driver are coincidentally aligned to a true point source; ensuring a wide and controlled dispersion for optimum coverage; this while avoiding the massive loss of energy, in the vertical plane at the crossover frequency, inherent in two-way discrete designs.

Featuring a wide bandwidth frequency response and very low distortion, the iw4 DC is also equipped with dynamic high frequency protection. This compact unit is specifically designed for applications requiring the combination of premium sonic quality for music and speech reinforcement and exceptional reliability and intelligibility.

The driver and passive frequency dividing network are mounted in an injection moulded, paintable front baffle manufactured from UV/weather resistant UL94V-0 ABS material. The class leading performance is further enhanced by the inclusion of four self aligning, spring loaded clamps; allowing for quick install but also for simple removal or reorientation of the loudspeaker. The rigidity of the clamps and baffle combination crucially provides the acoustically optimum bond to the wall surface without risk of distortion to the baffle itself. Complementing any style of decor, the perforated metal grille and discreet moulded baffle can be painted to blend seamlessly with any environment.

Gold plated spring loaded terminals are provided for ease of installation and a steel back can is available as an optional installation accessory.

Features

- 100mm (4.00") point source Dual Concentric™ driver
- · Extended frequency response and very low distortion
- Wide, controlled constant directivity dispersion for optimum coverage
- Does not suffer from massive loss of energy in the vertical plane at crossover caused by two way discrete designs
- UV/weather resistant UL94V-0 ABS construction for structural integrity
- Dynamic high frequency protection
- · Four way self-aligning clamp mounting system
- · Ferrofluid cooled neodymium HF
- · Five year warranty

Т

Applications

- · Foreground music & paging systems
- · Multi-room audio systems
- · Home theatre
- · Business music systems
- · Boardrooms and offices
- · Retail environments
- Retail outlets and shopping malls
- · Lounges and bars
- Cruise ships
- Courtrooms

Tannoy United Kingdom Tannoy North America Tannoy Deutschland Tannoy France T: 00 44 (0) 1236 420199 T: 00 1 (519) 745 1158 T: 00 49 (180) 1111 881 T: 00 33 (0)1 7036 7473 E: enquiries@tannoy.com E: inquiries@tannoyna.com E: anfragen@tannoy.com E: ventes@tannoy.com

tannoy₀com

Tannoy adopts a policy of continuous improvement and product specification is subject to change

TECHNICAL SPECIFICATIONS

System	iw4 DC		Transducers	
Frequency Response (-3dB) ⁽¹⁾	88Hz - 50kHz		Low Frequency	1 x 100mm (4") Dual Concentric™ constant directi driver with multi fibre paper pulp cone
Frequency Range (-10dB) ⁽¹⁾	73Hz - 54kHz		High Frequency	19mm (0.75") titanium dome with neodymium magnet system
System Sensitivity (1W @1m) ⁽²	⁾ 88dB (1W - 2.83	3V for 8 Ohms)	Physical	
Nominal Coverage Angle	90 degrees conical		Enclosure	Baffle UL 94V-0 rated ABS Grille Steel, with weather resistant coating
Coverage Angle (1kHz to 6kHz)	130 degrees conical			Grille Steel, with weather resistant coating Back can (optional) zinc plated steel
Directivity Factor (Q)	4.4 averaged 1kHz to 6kHz		Connectors	Gold plated connectors with spring terminals
Directivity Index (DI)	5.3 averaged 1kHz to 6kHz		Hole Cutout Size	206 x 135 (8.11 x 5.31") Maximum wall thickness - 25mm (1.00")
Rated Maximum SPL ⁽³⁾			Dimensions Front Baffle	238mm x 159mm (9.37" x 6.26")
Average	106dB		Front of baffle to real	r 89mm (3 51")
Average	102.5dB (with optional THP30 transformer)		of magnet assembly	
Peak	112dB		Front of wall to rea r	
Power Handling			of magnet assembly	
Average	60W		Included Accessories	s Painted mask, cutout template, grille
Programme	120W		Ontional Association	Staal baak aan
Peak	240W		Optional Accessories	Steel back can complete with THP30 transformer Plaster (mud) ring
Recommended Amplifier Power	120W @ 8 Ohm	IS	Transformer Taps (o	ptional)
Nominal Impedance	8 Ohms		70V 100V	30W / 15W / 3.75W / OFF & Low Impedence operat 30W / 15W / 7.5W / OFF & Low Impedence operat
Distortion			NET Weight	2.60kg (5.73lbs)
10% Full Power (5.5V)	2nd Harmonic	3rd Harmonic		
250Hz	0.61%	0.55%	Notes: (1) Average over stated ba	andwidth. Measured at 1 metre on axis.
1kHz	1.46%	0.68%	(2) Unweighted pink noise	input, measured at 1 metre in an anechoic chamber
10kHz	0.85%	0.13%	A full range of measureme downloaded from www.tar	ents, performance data, CLF and Ease™ Data can be nnoy.com
1% Full Power (1.73V)	2nd Harmonic	3rd Harmonic		on of published specifications carried out by NWAA Labs,
250Hz	0.48%	0.87%	California can also be obt	ained from the downloads section of www.tannoy.com
1kHz	0.43%	0.36%		of continuous research and development. The introduction
10kHz	0.43%	0.06%	published specifications, v	facturing methods will always equal or exceed the which Tannoy reserves the right to alter without prior atest specifications when dealing with critical applications.
Ordering Information				
PART NUMBER MODEL NAME				COLOUR PACKED QUANTITY
8000 4400 iw4	TDC			White 1

E: inquiries@tannoyna.com

E: anfragen@tannoy.com

E: ventes@tannoy.com

TANN

tannoy₀com

T: 00 1 (519) 745 1158

T: 00 49 (180) 1111 881

T: 00 33 (0)1 7036 7473

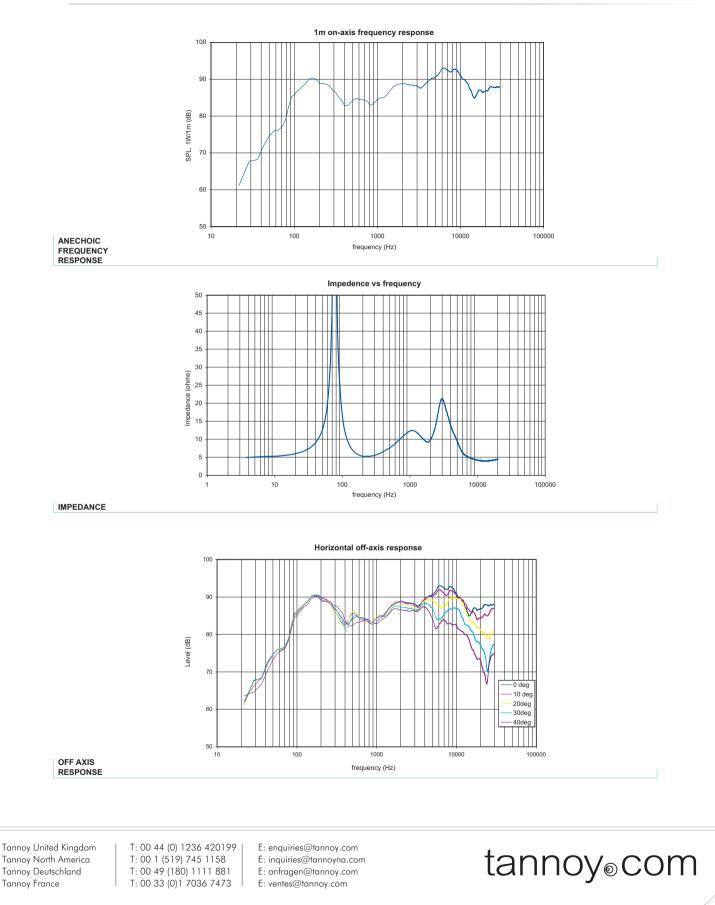
Tannoy North America

Tannoy Deutschland

Tannoy France

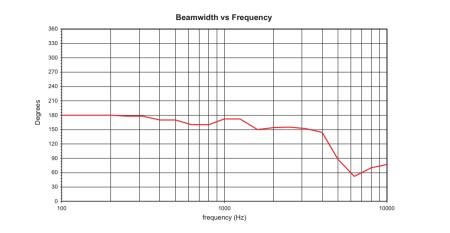
-

PERFORMANCE MEASUREMENTS

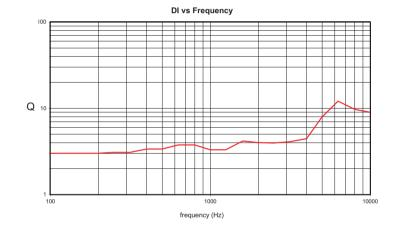


TANNOY

PERFORMANCE MEASUREMENTS



BEAMWIDTH



DIRECTIVITY INDEX

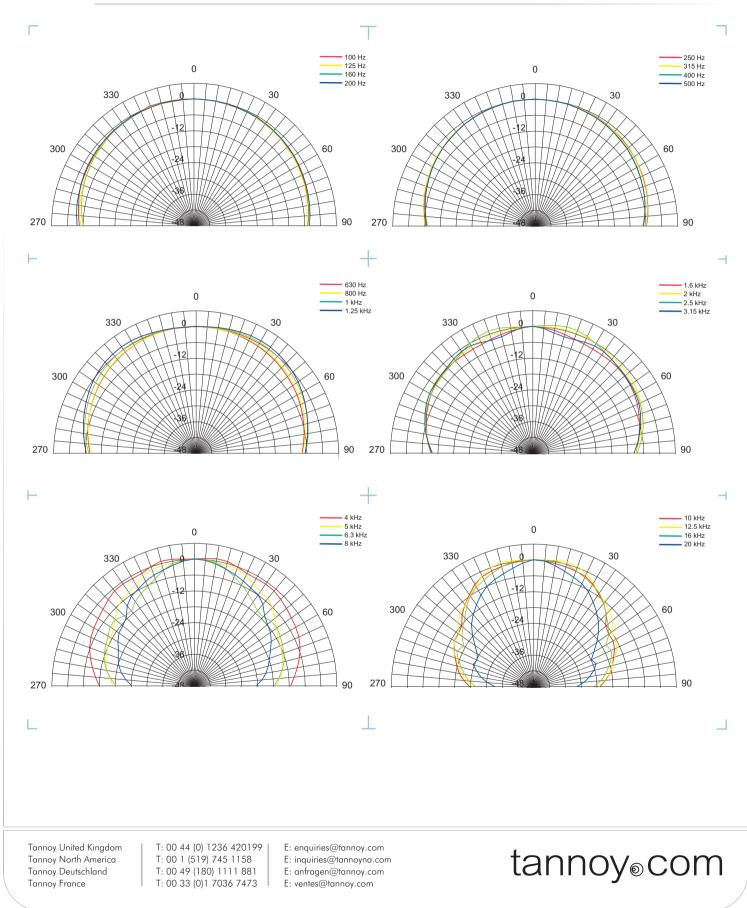
Tannoy United Kingdom Tannoy North America Tannoy Deutschland Tannoy France T: 00 44 (0) 1236 420199 T: 00 1 (519) 745 1158 T: 00 49 (180) 1111 881 T: 00 33 (0)1 7036 7473 E: enquiries@tannoy.com E: inquiries@tannoyna.com E: anfragen@tannoy.com E: ventes@tannoy.com



TANNOY_®

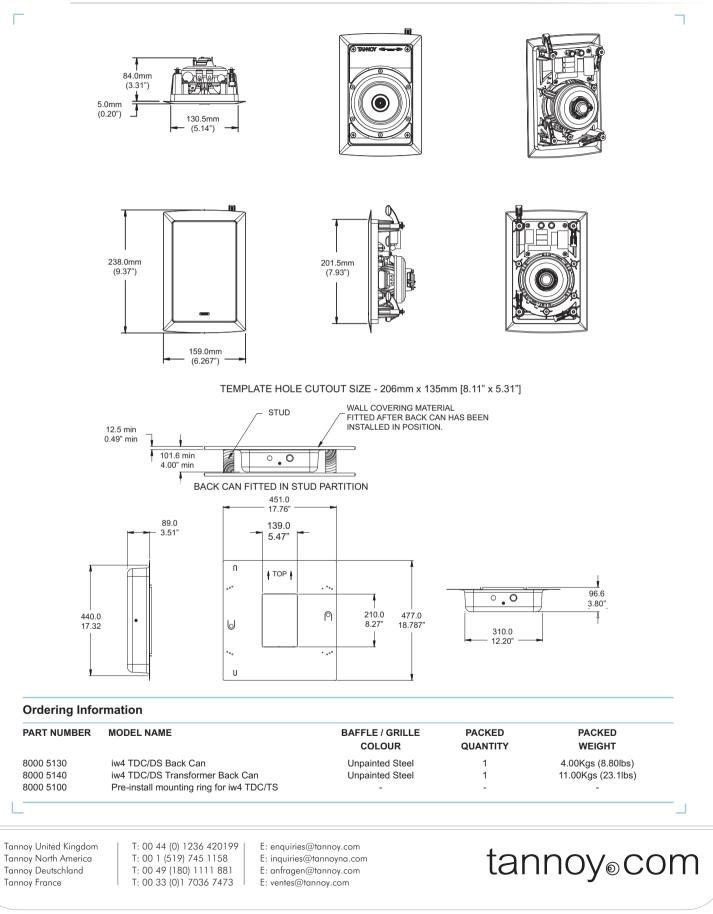
TANNOY.

PERFORMANCE MEASUREMENTS POLAR PLOTS (1/3 OCTAVE)



TANNOY.

DIMENSIONAL SKETCHES & BACK CAN ACCESSORY



TANNOY.

ARCHITECTURAL SPECIFICATIONS

Architectural specifications

The in wall speaker shall consist of a 100mm (4.00") full range, point source Dual Concentric[™] transducer mounted in an injection moulded front baffle manufactured from UV/weather resistant UL94V-0 ABS material. The two-way system shall incorporate an optimised low loss crossover network. The wiring terminals shall be gold plated spring loaded connectors.

Performance of the in-wall speaker shall meet or exceed the following criteria: The system shall have a conical coverage angle of 130 degrees (1kHz to 6kHz). Frequency response measured on axis shall be 73Hz -54kHz (-10dB from rated sensitivity, measured in an IEC baffle in an anechoic chamber) with no equalization. Sensitivity shall be 88dB (1W @ 1m). Longterm power handling capacity as defined in EIA-426B test shall be 60W, recommended amplifier power 120W @ 8 Ohms. The nominal system impedance shall be 8 Ohms.

In 70V or 100V distributed audio systems the iw4 DC shall be used with the optional accessory THP30 high performance, low insertion loss transformer with 30, 15, 7.6 and 3.75W taps* available.

A weather resistant perforated steel grille covers the transducer. Both the grille and baffle shall be paintable.

The system shall not exceed the following dimensions:

Front Baffle 238mm x 159mm (9.37" x 6.26"), Front of baffle to rear 89mm (3.51") of magnet assembly, Front of wall to rear 84mm (3.31") of magnet assembly

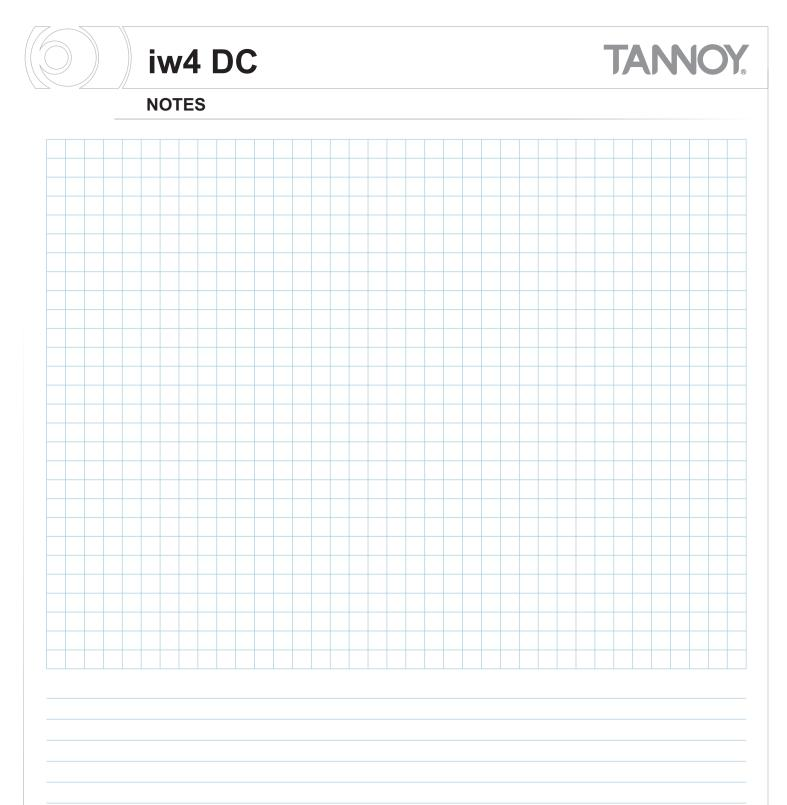
Hole cutout size shall be 206 x 135mm or 8.11 x 5.31".

The in wall speaker system shall be the iw4 DC.

*70.7 Volt only

Tannoy United Kingdom Tannoy North America Tannoy Deutschland Tannoy France E: enquiries@tannoy.com E: inquiries@tannoyna.com E: anfragen@tannoy.com E: ventes@tannoy.com





Tannoy United Kingdom Tannoy North America Tannoy Deutschland Tannoy France T: 00 44 (0) 1236 420199 T: 00 1 (519) 745 1158 T: 00 49 (180) 1111 881 T: 00 33 (0)1 7036 7473 E: enquiries@tannoy.com E: inquiries@tannoyna.com E: anfragen@tannoy.com E: ventes@tannoy.com

tannoy₀com